= "Most Popular"

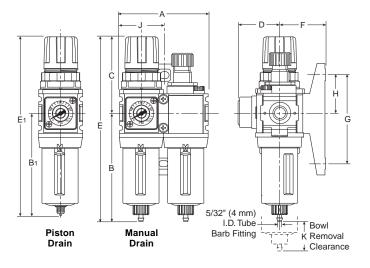
Combination D08



D08-02-FKG0

Features

- Components Integrated into Single Unit
- Modern Design and Appearance
- Light Weight, Ready-to-Mount Assembly Comes Standard with Flush-Mount Pressure Gauge and Modular T-Bracket / Joiner Assembly
- · High Flow Capacity
- · Quick-Disconnect Bowl / Bowl Guard



Specifications

| | _ | |
|--------------------------|----------------------------|--|
| Flow Capacity* | 1/8 1/4 | 29 SCFM (13.7 dm ³ /s) 44 SCFM (20.8 dm ³ /s) |
| Gauge Port (2)** | NPT | 1/8 |
| Maximum Supply Pressure | Plastic Bowl Metal Bowl | 150 PSIG (10.3 bar) 250 PSIG (17.2 bar) |
| Operating Temperature | Plastic Bowl Metal Bowl | 14° to 125°F (-10° to 52°C) 14° to 150°F (-10° to 65.5°C) |
| Port Size | NPT / BSPP-G | 1/8, 1/4 |
| Standard Filtration | | 5 Micron |
| Weight | | 1.43 lb. (0.6 kg) |
| | | |

^{*} Inlet pressure 100 PSIG (6.9 bar). Secondary pressure 90 PSIG (6.2 bar).

Materials of Construction

| Body | | Zinc | | |
|-------------------|----------------------------|-----------------------|--|--|
| Bonnet | | PBT | | |
| Bowls | Plastic Bowl Metal Bowl | Polycarbonate Zinc | | |
| Diaphragm Assem | Brass / Nitrile | | | |
| Filter Element | | Polyethylene | | |
| Knob | | Acetal | | |
| Seals | Plastic Bowl Metal Bowl | Nitrile Nitrile | | |
| Sight Dome | | Polycarbonate | | |
| Springs | | Steel | | |
| Suggested Lubrica | Airline Oil F442001 | | | |
| Valve | | Brass / Nitrile | | |

Dimensions

| Models | Inches (mm) | Α | В | B ₁ | С | D | E | E ₁ | F | G | Н | J | К |
|------------------------------|----------------|--------------|--------------|----------------|--------------|--------------|---------------|----------------|--------------|--------------|--------------|--------------|--------------|
| Standard Unit D08-XX-FKG0 | | 3.15 (80) | 3.86 (98) | I | 2.60 (66) | 1.47 (37) | 6.46 (164) | I | 1.61 (41) | 3.15 (80) | 1.37 (35) | 1.57 (40) | 1.31 (33) |
| Piston Drain D08-XX-FKG0 | | 3.15 (80) | ı | 3.64 (93) | 2.60 (66) | 1.47 (37) | ı | 6.24 (159) | 1.61 (41) | 3.15 (80) | 1.37 (35) | 1.57 (40) | 1.31 (33) |



^{**} Non-gauge option only.

[&]quot;F" Series Filters, Type "A" 5 micron elements: All Wilkerson Type "A" 5 micron elements **meet or exceed ISO** Class 3 for maximum particle size and concentration of solid contaminants.

B

Note: For Kits and Repair Parts, see individual pages for Filters, Regulators, and Lubricators.

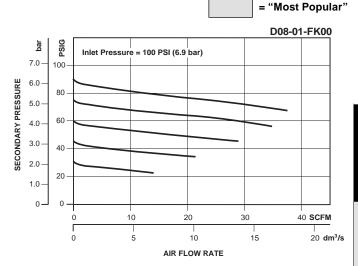
⚠ WARNING

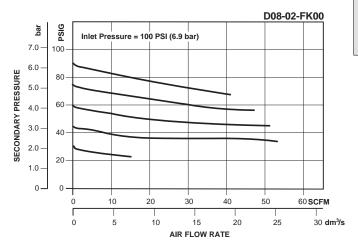
Product rupture can cause serious injury.
Do not connect regulator to bottled gas.
Do not exceed maximum primary pressure rating.

CAUTION:

REGULATOR PRESSURE ADJUSTMENT – The working range of knob adjustment is designed to permit outlet pressures within their full range. Pressure adjustment beyond this range is also possible because the knob is not a limiting device. This is a common characteristic of most industrial regulators, and limiting devices may be obtained only by special design.

For best performance, regulated pressure should always be set by increasing the pressure up to the desired setting.





Ordering Information

| Model | Port Size | Plastic Bowl w / Plastic Bowl Guard 0 to 125 PSI (0 to 8.6 bar) Without Gauge | Plastic Bowl w / Plastic Bowl Guard 0 to 125 PSI (0 to 8.6 bar) With Gauge | Metal Bowl 0 to 125 PSI (0 to 8.6 bar) Without Gauge | Metal Bowl w / 0 to 125 PSI (0 to 8.6 bar) With Gauge | |
|--------------|--------------|---|--|---|--|--|
| Manual Drain | 1/8 | D08-01-FK00 | D08-01-FKG0 | D08-01-FL00 | D08-01-FLG0 | |
| Manual Drain | 1/4 | D08-02-FK00 | D08-02-FKG0 | D08-02-FL00 | D08-02-FLG0 | |
| Piston Drain | 1/8 | D08-01-FR00 | D08-01-FRG0 | D08-01-FS00 | D08-01-FSG0 | |
| FISION DIAIN | 1/4 | D08-02-FR00 | D08-02-FRG0 | D08-02-FS00 | D08-02-FSG0 | |

Options - To order an option supplied with the unit model, add the appropriate coded suffix letter in the designated position of the model number.

